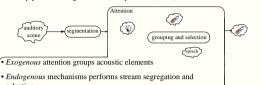
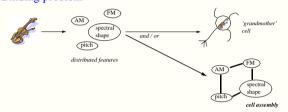


Attention in ASA

 It is now believed that attention plays a much more prominent role in ASA - attention does more than simply select a single stream (Carlyon et al., 2001).



Binding problem



· Additionally, only attended streams are encoded into memory and perceived (Moore and Egeth, 1997) - attention controls which percepts are to be encoded into memory.

Oscillatory Correlation Framework

• The oscillatory correlation theory (Wang, 1996) suggests that neural oscillations encode auditory grouping - i.e. a solution to the binding problem (see also von der Malsburg, 1981)

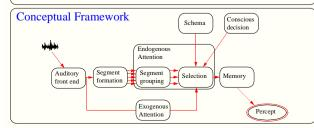


Can implement attentional selection by synchronising attentional activity with the stream of interest.

Relaxation Oscillator (Wang, 1996)

- · Reciprocally connected excitatory unit and inhibitory unit whose activities are represented by x and y.
- · Conceptually, the oscillator represents mean activity of a population of neurons. An alternative concept is that of the behaviour of a neuron's membrane potential and ion

$$\begin{array}{c} x = 3x - x^3 + 2 - y + I_o \\ y = \varepsilon \left[\gamma \left(1 + \tanh \frac{x}{\beta} \right) - y \right] \end{array}$$



A Neural Oscillator Model of Binaural Auditory Selective **Attention**

Stuart N. Wrigley and Guy J. Brown

Department of Computer Science, University of Sheffield, UK

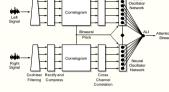
s.wrigley@dcs.shef.ac.uk http://www.dcs.shef.ac.uk/~stu


g.brown@dcs.shef.ac.uk http://www.dcs.shef.ac.uk/~guv

A model of auditory grouping is described in which auditory attention plays a key role. The model is based upon an oscillatory correlation framework, in which neural oscillators representing a single perceptual stream are synchronised, and are desynchronised from oscillators representing other streams. The model suggests a mechanism by which attention can be directed to the high or low tones in a repeating sequence of tones with alternating frequencies. In addition, it simulates the perceptual segregation of a mistuned harmonic from a complex tone.

Model Overview

- · Cochlear filtering is performed by 128 gammatone filters with centre frequencies equally spaced on the ERB scale between 50 Hz and 3.5 kHz.
- Auditory nerve firing rate is approximated by half-wave rectifying and square root compressing the output of each filter.





- · Pitch information is extracted by computing the autocorrelation of the activity in each channel to form a correlogram (Brown and Cooke, 1994).
- The correlogram is used to identify formant and harmonic regions by locating areas which exhibit similar patterns of periodicity (Wang and Brown, 1999). This is achieved by computing the crosschannel correlation of the correlogram.
- · Each cross-frequency area exhibiting similar patterns of periodicity is classed as a segment.

Neural Oscillator Network

- The network consists of 128 oscillators per ear.
- Segment formation: excitatory connections promote synchronisation of oscillator groups.
- · Segments are (primitively) grouped on the basis of harmonicity and stimulus 'age' (old-plus-new heuristic) by placing local excitatory links between them.
- Input I_n to each oscillator is combination of raw input (I_n based on segments), global inhibition and network activity.

where x_k is oscillator activity at channel k and S is a 'squash' function. W_{ik} is the connection strength between oscillators i and k and W_n is the weight of inhibition from the global inhibitor z.



- · Each oscillator in the network feeds excitatory input to the global inhibitor (a leaky integrator). The global inhibitor, in turn, feeds inhibitory input back to each oscillator.
- The global inhibitor ensures that only one block of synchronised oscillators can be active at any one time. Hence, separate blocks of synchronised oscillators (corresponding to 'elements' in ASA) arise through the action of local excitation and global inhibition.


Attentional Leaky Integrator

- · The strength of the oscillator to ALI connection is determined by 'conscious' attentional interest which is directed toward a particular frequency region.
- Interest vector has a Gaussian cross-frequency 'shape' A_k and an azimuthal focus of A_{ear}
- Initial connections have equal (maximum) strength. These decay to the attentional interest peak in an activity dependent manner. When a stimulus ceases, the connection strengths relax back to the maximum




a normalising factor. x_k is the oscillator activity at channel k.


- Only the activity of oscillators whose connections fall under this attentional peak (and any synchronised oscillators) influence the ALI; the attended stream is synchronised with the activity of the ALI.
- It is proposed that L is subject to a 'reset' when the azimuthal focus, A_{ear}, changes. This results in an additional buildup period following a spatial movement of attention. Note that a reset does not occur for a movement of attention in frequency. This assumption is supported by psychophysical data collected by the authors.



Figures show a pseudo-spectrogram output from the model. Gray areas denote segments as created by the model. Each black pixel represents an oscillator in the active phase - an oscillator can only be active if it is part of a segment. The top row of black blocks represents ALI activity. Any active oscillators which are synchronised with the ALI are considered to be in the attentional foreground.

Two tone tone streaming (auditory streaming)







Snapshots of the model's response to an ABA sequence of tones (van Noorden, 1975) with noise burst distractors (Carlyon et al., 2001) in the contralateral ear. Initially, attention is directed towards the noise bursts (figs. a and b). Streaming of the tones does not occur. After 10 seconds, attention moved to tones (fig. c). After the build up period (Anstis and Saida, 1985), streaming occurs (fig. d).

Responses to complex tones. In each diagram, the complex tone has the fourth harmonic mistuned by a certain percentage, Below 8% (+50Hz), the mistuned harmonic remains grouped with the complex - all the oscillators are synchronised. Beyond 8%, the fourth harmonic segregates (represented by desynchronised activities). Associated with such segregation, listeners report a change in the pitch quality of the complex. This pitch shift reaches a maximum at approximately 4%. When the autocorrelation channels of the attended complex in the model are used to calculate the pitch, a quantitative match the pitch shift is seen.

Mistuned harmonic and associated pitch shift (Darwin et al., 1995)



Old-plus-new



The segregation of a harmonic by captor tones and asynchronous onset is accounted for by the incorporation of the old-plus-new heuristic: the auditory system's preference to 'interpret any part of a current group of acoustic components as a continuation of a sound that just occurred' (Bregman, 1990). This segregation is indicated by the desynchronisation of the harmonic from the rest of the complex. Furthermore, this behaviour decays over time and eventually the harmonic re-fuses with the complex.

Summary

- A model of binaural auditory attention has been presented which is based on previous neural oscillator work by Wang and colleagues (Wang, 1996; Wang & Brown, 1999).
- · Our model regards attention as a key factor in the stream formation process.
- We propose a 'reset' of attention when focus is moved spatially.
- Employs a unidimensional network which avoids a two dimensional time-frequency grid for which there is weak physiological justification.
- · Sequential grouping is an emergent property of the model.
- · Ability to incorporate other grouping cues to promote oscillator synchronisation.

References

Anstis, S. & Saida, S. (1985) Adaptation to auditory streaming of frequency-modulated tones. JEP:HPP 11 257-271. Bregman, A. S. (1990) Auditory Scene Analysis. Cambridge MA: MIT Press.

Brown G. I. & Cooke, M. (1994) Computational auditory scene analysis, Comput. Speech Lang, 8, pp. 297-336. Carlyon, R. P., Cusack, R., Foxton, J. M. & Robertson, I. H. (2001) Effects of attention and unilateral neglect on auditory stream segregation. JEP:HPP 27(1) 115-127.

Darwin, C. J., Hukin, R. W. & Al-Khatib, B. Y. (1995) Grouping in pitch perception: Evidence for sequential constraints. J

Moore, C.M. & Egeth, H. (1997). Perception without attention: evidence of grouping under conditions of inattention. JEP:HPI

van Noorden, L.P.A.S. (1975). Temporal coherence in the perception of tone sequences. Doctoral thesis, Institute for Perceptual Research, Eindhoven, NL.

on der Malsburg, C. (1981). The correlation theory of brain function. Internal report 81-2, Max Planck Institute for Biophysical Chemistry, Gottingen, Germany.

Wang, D. L. (1996) Primitive auditory segregation based on oscillatory correlation. Cognitive Sci. 20 409-456.

Wang, D. L. & Brown, G. J. (1999) Separation of speech from interfering sounds based on oscillatory correlation. IEEE Trans